Engineering Conferences International ECI Digital Archives

Biorefinery I: Chemicals and Materials From Thermo-Chemical Biomass Conversion and Related **Processes**

Proceedings

2015

MODELING OF POLLUTANT ADSORPTION ON NOVEL MODIFIED BIOMASS AS A MEANS OF SEAWATER DECONTAMINATION

Dimitrios K. Sidiras University Piraeus

Fragiskos K. Batzias University Piraeus

Ioanna G. Siontorou University Piraeus

Ilias G. Konstantinou University Piraeus

Ioanna Salapa University Piraeus

Follow this and additional works at: http://dc.engconfintl.org/biorefinery I



Part of the Chemical Engineering Commons

Recommended Citation

Dimitrios K. Sidiras, Fragiskos K. Batzias, Ioanna G. Siontorou, Ilias G. Konstantinou, Ioanna Salapa, and Stavroula P. Zervopoulou, "MODELING OF POLLUTANT ADSORPTION ON NOVEL MODIFIED BIOMASS AS A MEANS OF SEAWATER DECONTAMINATION" in "Biorefinery I: Chemicals and Materials From Thermo-Chemical Biomass Conversion and Related Processes", Nicolas Abatzoglou, Université de Sherbrooke, Canada Sascha Kersten, University of Twente, The Netherlands Dietrich Meier, Thünen Institute of Wood Research, Germany Eds, ECI Symposium Series, (2015). http://dc.engconfintl.org/biorefinery_I/ 16

This Article is brought to you for free and open access by the Proceedings at ECI Digital Archives. It has been accepted for inclusion in Biorefinery I: Chemicals and Materials From Thermo-Chemical Biomass Conversion and Related Processes by an authorized administrator of ECI Digital Archives. For more information, please contact franco@bepress.com.

Authors Dimitrios K. Sidiras, Fragiskos K. Batzias, Ioanna G. Siontorou, Ilias G. Konstantinou, Ioanna Salapa, and Stavroula P. Zervopoulou

MODELING OF POLLUTANT ADSORPTION ON NOVEL MODIFIED BIOMASS AS A MEANS OF SEAWATER DECONTAMINATION

Dimitrios K. Sidiras*, Fragiskos A. Batzias, Christina G. Siontorou, Ilias G. Konstantinou, Ioanna S. Salapa, Stavroula P. Zervopoulou

Lab. Simulation of Industrial Processes, Dep. Industrial Management & Technology, Sch. Maritime & Industry, Univ. Piraeus,

80 Karaoli & Dimitriou, GR 18534 Piraeus, Greece

*Tel. +302104142360, Fax +302104142392, email sidiras@unipi.gr

ABSTRACT

This work focuses on the adsorption of diesel/crude oil on modified biomass. The experiments were performed using real and substitute seawater. The effect of fluids/colloids (hydrocarbons, salts, dispersants, pigments and heavy metals) was studied. Agitation was induced to simulate the sea wave's movement in the case of shoreline flows.

INTRODUCTION

Hydrocarbon spills (diesel, crude oil etc.) cause great damage to the shorelines which usually include sensitive marine ecosystems. Moreover, there are significant negative economic impacts on tourism and fisheries. Chemical dispersion, in situ burning, mechanical containment and adsorption are some of the cleanup methods to combat the oil spills pollution. Adsorbents collect liquid hydrocarbons on the solid phase, thus they can remove oil spills from the sea surface water. Waste lignocellulosic biomass is such a natural organic product. The thermochemical treatment of lignocellulosic waste biomass can provide a fraction that can be used as a low-cost adsorbent with increased sorption capacity and biodegradability for cleaning by adsorption the oil spills. The modification of lignocellulosic wastes can provide adsorbents with relatively high sorption capacity, biodegradability, and cost-effectiveness for the adsorption of dyes, heavy metals and oil products (1-6).

A survey of literature shows that cotton $(\underline{7})$, kapok $(\underline{8})$, wool $(\underline{9})$, raw bagasse $(\underline{10})$, acetylated sugarcane bagasse $(\underline{11})$, peat $(\underline{12})$, fatty acid grafted straw $(\underline{13})$, barley straw $(\underline{14-16})$, wheat straw $(\underline{17})$, rice straw $(\underline{18})$, rice husk $(\underline{19-20})$, garlic and onions peels $(\underline{21})$, banana trunk fiber $(\underline{22})$, and groundnut husks $(\underline{23})$, can be used as adsorbents for oil-spills.

Acid hydrolysis can fractionate (<u>24</u>) the three basic components of lignocellulosic: hemicelluloses, cellulose and lignin. Dilute sulfuric acid has been used to commercially manufacture furfural from cellulosic materials (<u>25</u>). The hydrolysis of cellulose is a significant entry point into the biorefinery scheme based on carbohydrates for the production of biofuels and biochemicals. The long-term

success of the biorefinery concept depends on the development of energetically efficient processes to convert cellulose into biofuels and chemicals (26).

In this work we focus primarily on modeling the process of adsorption of diesel and crude oil on modified biomass fraction. The experimental measurements were performed using mainly seawater, and simulated/substitute seawater. This work includes the modeling of adsorption of mixtures of fluids and colloids, containing water, hydrocarbons, salts, dispersants and predetermined contaminants. Agitation was induced to simulate the sea wave's movement in the case of shoreline flows.

MATERIALS AND METHODS

Material origin: The wheat straw used in this work was obtained from the Kapareli village, close to the Thiva city at the Kopaida area in central Greece (harvesting year 2012), as a suitable source for full-scale industrial applications. The moisture content of the material when received was 9% w/w and the particle size 19±5 cm; after cutting and screening, the fraction with particle sizes between 1 and 2 cm was isolated for small scale experiments. Diesel and crude oil was provided by Hellenic Petroleum SA, decane was from Sigma-Aldrich and n-dodecane was from Alfa Aesar. They were used as adsorbates.

The sulfuric acid hydrolysis modification process: The wheat straw sulfuric acid hydrolysis pretreatment was performed in a 20 L CHEMGLASS glass reactor. The acid hydrolysis isothermal time was 4 h (not including the preheating time); the reaction was catalyzed by sulfuric acid 0.45 M at a liquid-to-solid ratio of 20:1; the liquid phase volume (water) was 10 L and the solid material dose (wheat straw) was 500 g. The reaction ending temperature was 100 °C reached after the 1 h and 50 min preheating period. The solid residue yield was 55.34% w/w on dry basis.

Kinetic studies: The adsorbent sample to be tested was 4 g. In the case of oil spills, a 2 L jar was filled with 1 L freshwater, seawater or substitute seawater, stream water and lake water with 50 mL of test liquid (diesel, crude oil, decane, n-dodecane). The container was then placed on a shaker table, at a frequency of 150 rpm for 2, 5, 15, 30, 60, 120, 240 and 1440 min and allowed to settle for a period of 2 min for keeping the lignocellulosic material in suspension. The various adsorption tests were conducted at pH 7.7 as regards freshwater and 7.9 as regards seawater.

Analytical Techniques: The water and oil adsorbency test, defined as the ratio of water or oil adsorbed to dry adsorbent weight, according to the ASTM F726-06 method (27), was performed, following the procedure of this standard method.

RESULTS AND DISCUSSION

The modeling of the adsorption process of diesel, crude oil, decane and n-dodecane on untreated and modified biomass fraction was studied. In the following Table 1, the four kinetic models examined herein are presented. Kinetic results of the adsorption rate batch experiments, in the cases: (a) of diesel and (b) crude oil adsorption on UWS (Untreated Wheat Straw) and MWS (Modified Wheat Straw) when the oil spill is formed on seawater (i.e., Piraeus Port) are given in Fig.1.

Table 1. Kinetic models.

Model	Equation	Parameters	Ref.
Lagergren	$q - q_t = q \cdot e^{-k \cdot t}$	q , q_t are the amounts of oil adsorbed quantity (in g) per g of straw after equilibrium time and adsorption time t , respectively; k is the pseudofirst order rate constant (in min ⁻¹)	(<u>28</u>)
Second order	$q_t = q - \left[q^{-1} + k_2 t\right]^{-1}$ $q_t = c + k_p \cdot \sqrt{t}$	k ₂ is the pseudo-first order rate constant	(<u>29</u>)
Intra-particle diffusion model		q_t is the amount of MB adsorbed at time t, c is a constant (mg g^{-1}), k_p is the intra-particle diffusion rate constant in (mg g^{-1} min ^{-0.5})	(30)
Elovich	$\frac{dq_t}{dt} = a \exp(-\beta q_t)$	q_t is the amount of oil adsorbed quantity after adsorption time t, α is the initial oil sorption rate (g g ⁻¹ min ⁻¹) and β is the desorption constant (g/g)	(<u>31</u>)
Fractional	$q_t = at^b$	q _t is the amount of the adsorbate sorbed by the adsorbent at a time t, while a and b are constants with b< 1	(<u>32</u>)

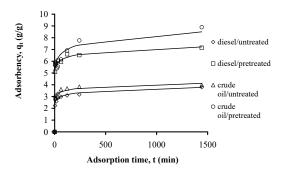


Fig. 1: Oil adsorbency for untreated and pretreated wheat straw vs. adsorption time; oil spill on seawater; the fractional kinetic model was applied.

Table 2. Fractional kinetic model parameter values for oil spill adsorption on seawater by untreated and pretreated wheat straw.

Case	Diesel/UWS	Diesel/MWS	Crude oil/UWS	Crude oil/MWS
b	0.0730	0.0535	0.0626	0.0795
а	2.223	4.894	2.615	4.765
SEE	0.0799	0.0409	0.0713	0.0747

In Fig.1, oil adsorption on wheat straw vs. adsorption time in the case of the fractional power function kinetic model is shown, while in Table 2 sum, n', p', SEE and In a, b, a values are performed. With regard to the second order kinetic model the diesel and crude oil amount adsorbed after equilibrium was also found to be higher for the MWS comparing to the UWS (Table 3).

Table 3. Diesel and crude oil amount adsorbed on MWS and UWS for five types of water estimated according to the second-order kinetic model.

q (g g ⁻¹)	Diesel/UWS	Diesel/MWS	Crude oil/ UWS	Crude oil/ MWS
Fresh Water	2.970	7.257	3.532	8.027
Sea Water	3.301	6.488	3.624	7.177
Substitute Water	3.225	6.554	4.151	7.533
Stream Water	3.402	6.908	3.923	8.918
Lake Water	3.314	5.407	3.905	5.720

In general the Elovich rate constant β was significantly higher for MWS comparing to the UWS. The Elovich model gave SEE values relatively lower than the other kinetic models while the fractional power or power function kinetic model gave SEE values significantly lower than the Elovich model. Kinetic results of decane and n-dodecane adsorption: With regard to the Lagergren kinetic model, the decane and dodecane oil amount adsorbed after equilibrium time were significantly higher for the MWS (7.18 and 5.51 g g-1, respectively) comparing to the UWS (2.78 and 2.81 g g-1, respectively). In the case of the second kinetic model, the decane and n-dodecane oil amount adsorbed after equilibrium time were also higher for the MWS (7.44 and 5.67 g g-1, respectively) comparing to the UWS (2.94 and 2.90 g g-1, respectively). In Fig.2, decane and n-dodecane adsorption on UWS/ MWS vs. time are presented with regard to the fractional kinetic model. The fractional power or power function kinetic model gave the lowest SEE values kinetic model in both cases.

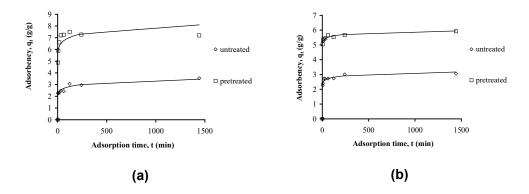


Fig. 2: Oil adsorbency for untreated and pretreated wheat straw vs. adsorption time: for (a) decane and (b) n-dodecane; hydrocarbon spill on freshwater; the fractional kinetic model was applied.

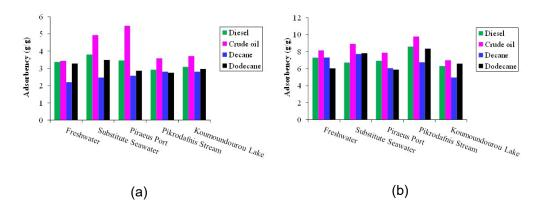


Fig. 3: Adsorbencies of diesel, crude oil, decane and dodecane (a) on untreated and (b) on modified wheat straw; hydrocarbon spill on freshwater, substitute seawater, seawater, stream water and lake water.

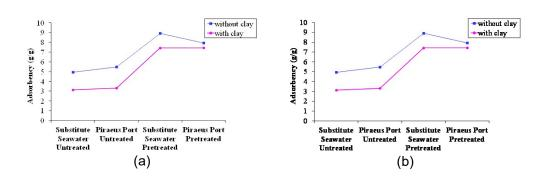


Fig. 4: Adsorbencies on untreated and modified wheat straw of (a) diesel and (b) crude oil spills with or without clay on substitute seawater and seawater.

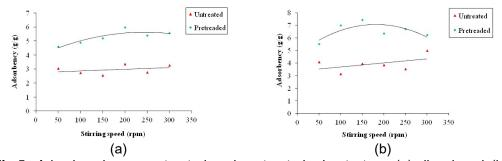
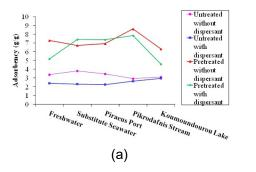


Fig.5: Adsorbencies on untreated and pretreated wheat straw (a) diesel and (b) crude oil spills on seawater under the effect of stirring.



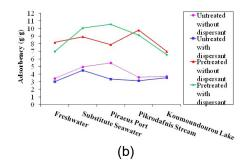


Fig. 6: Adsorbencies on untreated and modified wheat straw of (a) diesel and (b) crude oil spills with or without dispersant on freshwater, substitute seawater, seawater, stream water and lake water.

The adsorbency of diesel, crude oil, decane and n-dodecane spills formed on various types of water can be observed in the Fig.3. The adsorbent was UWS and MWS. The crude oil adsorption on original and modified wheat straw was significantly the highest of all other adsorbates on all types of water (see Fig.3).

In Fig.4, the effect of clay (simulating suspended solids in shoreline waters) in the case of diesel (see Fig.4a) and crude oil (see Fig.4b) adsorption on UWS and MWS, when the oil spill is formed on seawater (Piraeus port) and substitute seawater is shown.

The effect of continuous stirring (simulating sea waves) is presented in Fig.5, in the case of diesel (Fig. 5a) and crude oil (Fig. 5b) adsorption on UWS and MWS, when the oil spill is formed on seawater (i.e., Piraeus port) and substitute seawater.

In Fig.6, the effect of chemical dispersant is shown in the cases of diesel oil and crude oil adsorption on UWS and MWS. The oil spills were formed on freshwater, sea water (Piraeus port), lake water (Koumoundourou Lake), stream water (Pikrodafnis stream) and substitute seawater.

CONCLUSIONS

The fractional power kinetic model presented the best fitting on the experimental data of the adsorption process for diesel, crude oil, decane and n-dodecane spills on untreated and modified lignocellulosic biomass. Crude oil adsorption on original and modified wheat straw showed significantly the highest adsorbency on all types of water. The oils' adsorbencies were higher on modified wheat straw comparing to the untreated one in all oil kinds and water types. The presence of clay (simulating suspended solids in shoreline water) had negative impact in all cases of oil adsorbency on wheat straw and especially in the case of crude oil spill on seawater and substitute seawater. The effect of stirring (simulating sea waves) was positive as regards oil spill adsorbency, especially in the case of diesel and crude oil on modified wheat straw. The effect of chemical dispersant had negative impact on diesel and crude oil spills adsorbency regarding all types of water.

ACKNOWLEDGMENT

The present work is part of a research project co-financed by the European Union (European Social Fund - ESF) and Greek national funds through the Operational Program "Education and Lifelong Learning" of the National Strategic Reference Framework (NSRF) - Research Funding Program: THALIS - University Of Piraeus - Development Of New Material From Waste Biomass For Hydrocarbons Adsorption In Aquatic Environments.

REFERENCES

- 1. Sidiras D., Batzias F., Ranjan R., Tsapatsis M., 2011. Simulation and optimization of batch autohydrolysis of wheat straw to monosaccharides and oligosaccharides. Bioresour. Technol. 102, 10486–10492.
- 2. Sidiras D., Batzias F., Schroeder E., Ranjan R., Tsapatsis, M., 2011. Dye adsorption on autohydrolyzed straw in batch and fixed-bed systems. Chem. Eng. J. 171(3), 883-896.
- 3. Paulauskienė T., Jucikė I., 2015. Aquatic oil spill cleanup using natural sorbents. Environmental Science and Pollution Research. DOI 10.1007/s11356-015-4725-y.
- 4. Razavi Z., Mirghaffari N., Rezaei B., 2015. Efficiency of raw and thermal modified rice husk for oil removal. Clean Soil Air Water 43(2):182–190.
- 5. Paulauskienė T, Jucikė I, Juščenko N, Baziukė D, 2014. The use of natural sorbents for spilled crude oil and diesel clean up from the water surface. Water Air Soil Pollut. 225:1959. DOI 10.1007/s11270-014-1959-0
- 6. Batzias F., Sidiras D., Schroeder E., Weber C., 2009. Simulation of dye adsorption on hydrolyzed wheat straw in batch and fixed-bed systems. Chem. Eng. J. 148, 459-472.
- 7. Choi H.-M., 1996. Needlepunched cotton nonwovens and other natural fibers as oil cleanup sorbents. J. Environ. Sci. Health, Part A 31, 1441–1457.
- 8. Hori K., Flavier M.E., Kuga S., Lam T.B.T., Liyama K., 2000. Excellent oil absorbent kapok [Ceiba pentand ra (L.) Gaertn.]
- 9. Radetic M., Jocic D., Jovancic P., Petrovic Z., Thomas H., 2003. Recycled wool-based nonwoven material as oil sorbent. Environ. Sci. Technol. 37, 1008–1012.
- Said A.E-A.A., Ludwick, A.G., Aglan, H.A., 2009. Usefulness of raw bagasse for oil absorption: A comparison of raw and acylated bagasse and their components. Bioresour. Technol. 100(7), 2219-2222.
- Sun X.F., Sun R.C., Sun J.X., 2004. Acetylation of sugarcane bagasse using NBS as a catalyst under mild reaction conditions for the production of oil sorption-active materials. Bioresour. Technol. 95(3), 343-350.
- Suni S., Kosunen A.L., Hautala M., Pasila A., Romantschuk M., 2004. Use of a by-product of peat excavation, cotton grass fibre, as a sorbent for oil-spills. Mar. Pollut. Bull. 49(11-12), 916-921.
- 13. Banerjee S.S., Joshi M.V., Jayaram R.V., 2006. Treatment of oil spill by sorption technique using fatty acid grafted straw. Chemosphere 64(6), 1026-1031.
- 14. Ilbrahim S., Ang H.M., Wang S., 2009. Removal of emulsified food and mineral oils from wastewater using surfactant modified barley straw. Bioresour. Technol. 100, 5744–5749.

- 15. Ibrahim S., Wang S., Ang H.M., 2010. Removal of emulsified oil from oily wastewater using agricultural waste barley straw. Biochem. Eng. J. 49, 78–83.
- Husseien M., Amer A.A., El-Maghraby A., Taha N.A., 2009. Availability of barley straw application on oil spill cleanup. Int. J. Environ. Sci. Te. 6 (1), 123– 130.
- 17. Sun R.C., Sun X.F., Sun J.X., Zhu Q.K., 2004. Effect of tertiary amine catalysts on the acetylation of wheat straw for the production of oil sorptionactive materials. C. R. Chim. 7, 125–134.
- 18. Sun X.F., Sun R.C., Sun J.X., 2002. Acetylation of rice straw with or without catalysts and its characterization as a natural sorbent in oil spill cleanup. J. Agric. Food Chem. 50 (22), 6428–6433.
- 19. Kumagai, S., Noguchi, Y., Kurimoto, Y., Takeda K., 2007. Oil adsorbent produced by the carbonization of rice husks. Waste Manage. 27 (4), 554-561.
- Angelova D., Uzunov I., Uzunova S., Gigova A., Minchev, L., 2011. Kinetics of oil and oil products adsorption by carbonized rice husks. Chem. Eng. J. 172, 306-311.
- 21. Sayed S.A., Zayed A.M., 2006. Investigation of the effectiveness of some adsorbent materials in oil spill clean-ups. Desalination 194 (1-3), 90-100.
- 22. Sathasivam K., Haris M.R.H.M., 2010. Adsorption kinetics and capacity of fatty acidmodified banana trunk fibers for oil in water. Water Air Soil Pollution 213, 413–423.
- 23. Nwokoma D.B., Anene U., 2010. Adsorption of crude oil using meshed groundnut husk. Chemical Product and Process Modeling 5 (1, 9), 1–21.
- 24. Koukios E.G., 1989. Reaction engineering aspects of the prehydrolysis stage in biomass aspects of the prehydrolysis Stage in Biomass Refining. Proceedings of the 5th Conference on Applied Chemistry, Unit Operations and Processes (405th Event of the European Federation of Chemical Engineering) Efce Publications Series No. 74 Vol. 1.
- 25. Root D.F., Saeman J.F., Harris, J.F., 1959. Kinetics of the acid catalyzed conversion of xylose to furfural. Forest Prod. J. 158, 165.
- 26. Rinaldi R., Schüth F., 2009. Acid hydrolysis of cellulose as the entry point into biorefinery schemes. *ChemSusChem* 2(12):1096-107. doi: 10.1002/cssc.200900188.
- American Society of Testing and Materials International, ASTM F 726-06, 2006. Standard Test Method for Sorbent Performance of Adsorbents, West Conshohocken 1201-1206
- 28. Lagergren. S., 1898. Zur theorie der sogenannten adsorption gelöster stoffe. Kungliga Svenska Vetenskapsakademiens, Handlingar 24 1-39.
- 29. Ho Y.S., Ng J.C.Y, McKay G., 2000. Kinetics of pollutant sorption by biosorbents: review. Sep Purif Methods, 29 189-232.
- 30. Weber W.J, Morris J.C., 1963. Kinetics of adsorption on carbon from solution, J. Sanit. Eng. Div. Am. Soc. Civ. Eng. 89, 31–60.
- 31. Low M.J.D., 1960. Kinetics of Chemisorption of Gases on Solids. Chem. Rev. 60 (3), 267-312.
- 32. Dalal R.C., 1974. Desorption of soil phosphate by anion exchange resin. Commun. Soil Sci. Plant Anal. 5, 531-538.